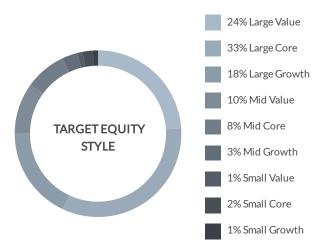


The Matterhorn Model

Investment Objectives: Capital Preservation

The Matterhorn strives to provide modest long-term capital appreciation and income for investors desiring a low level of risk. This conservative portfolio provides exposure to over 3,100 stocks in U.S. and foreign markets. A significant allocation to fixed income provides diversification and exposure to more than 3,800 U.S. Government and investment-grade corporate bonds. As part of the Diversified Core Model Portfolio Series, Matterhorn leverages ETFs for cost savings and tax efficiency.

TARGET HOLDINGS	ALLOCATION
EQUITIES	
Vanguard Intmdt-Term Trs ETF	19%
SPDR Blackstone Senior Loan ETF	17%
iShares Core Dividend Growth ETF	13%
SPDR® Portfolio Mortgage-Backed Bond ETF	13%
VanEck Vectors Investment Grade Floating Rate ETF	11%
Nationwide Risk-Managed Income ETF	9%
SPDR® Portfolio Developed Wld ex-US ETF	5%
Invesco S&P 500 Pure Value ETF	5%
SPDR® Portfolio S&P 500 Growth ETF	3%
iShares Exponential Technologies ETF	2%
SPDR® S&P Kensho New Economies Comps ETF	1%
ARK Innovation ETF	1%
CASH	
Cash	1%
GRAND TOTAL	100%



Model Details

Management Fee:
Blended Fund Expense Ratio:
Total Expense:
Portfolio Manager:

Target Risk Profile

For illustrative purposes only.

Low Risk High Risk

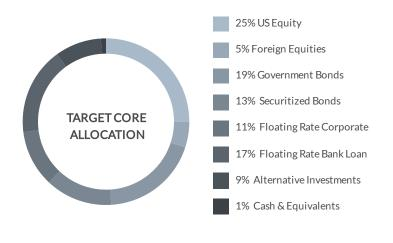
Updated as of July 31, 2022

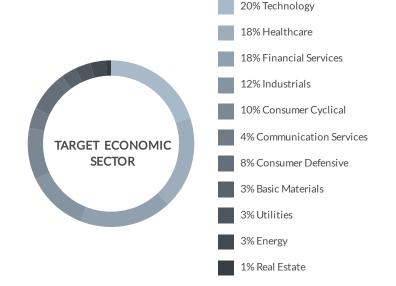
0.25%

0.26%

0.51%

Gary Aiken







Gary Aiken | CIO and Lead Portfolio Manager

Gary is the Chief Investment Officer (CIO) for Concord Asset Management and is responsible for macroeconomic analysis, asset allocation, and security selection, in addition to trading and investment operations. He has over 21 years of investment experience and holds an undergraduate degree in economics from the University of Maryland and an MBA from The George Washington University School of Business

 $in fo@concordassetmgmt.com \mid www.concordassetmgmt.com \mid (276)\ 628-5910 \mid 5309\ Commonwealth\ Centre\ Parkway,\ Suite\ 109,\ Midlothian,\ VA\ 23112 \mid 23112$

The information provided is for educational and informational purposes only and does not take into account any investor's particular investment objectives, strategies, tax status, or investment horizon. You should consult your attorney or tax advisor. The views expressed in this commentary are subject to change based on the market and other conditions. These documents may contain certain statement that may be deemed forward-looking statements. Please note that any such statements are not guarantees of any future performance and actual results or developments may differ materially from those projected. Any projections, market outdooks, or estimates are based upon certain assumptions and should not be construed as indicative of actual events that will occur. All data is as of the end of November 2020 unless otherwise noted. Data sources include www.momingstar.com. All information has been obtained from sources believed to be reliable, but its accuracy is not guaranteed. There is no representation or warranty as to the current accuracy, reliability, or completeness of, nor liability for, decisions based on such information and it should not be reliad on as such.